امتحانات الشهادة الثانوية العامة فرع العلوم العامة

الاسم:	مسابقة في مادة الفيزياء	
	- 1 - 1 - 5 - 5 - 5 - 5 - 5 - 5 - 5 - 5	
5 11	المدة: ثلاث ساعات	
الرهم:		

This exam is formed of 4 exercises in 4 pages numbered from 1 to 4. <u>The use of non-programmable calculators is allowed.</u>

<u>First exercise</u> (7pts) <u>Moment of inertia of a disk</u>

Consider a homogeneous disk (D) of mass m = 400 g and of radius R = 10 cm. The object of this exercise is to determine, by two methods, the moment of inertia I_0 of (D) about an axis (Δ_0) perpendicular to its plane through its center of mass G. Neglect all friction. Take: $0.32\pi = 1$; $g = 10 \text{ m/s}^2$; $\sin \theta = \theta_{\text{(rd)}}$ for small θ . **A- First method (D)** The disk (D) is free to rotate about the horizontal axis (Δ_0) that is perpendicular to its plane through its center G (fig.1). This disk starts from rest, at the instant $t_0 = 0$, under the action of a force \vec{F} of constant G moment about (Δ_0) and of magnitude **M** = 0.2m.N. At the instant t₁ = 5s, (D) rotates then at the rotational speed $N_1 = 80$ turns/s· 1) a-Give the names of the external forces acting on (D) and represent them on a diagram. Figure 1 ↓F *b*-Show that the resultant moment of these forces, about (Δ_0) , is equal to the moment **M** of the force \vec{F} . c-Specify, using the theorem of angular momentum, the nature of the motion of (D). 2) a- Find the expression of the angular momentum σ of the disk, about (Δ_0) , as a function of t. **b** - Determine the value of I₀. **B** – Second method **(D)** The disk (D) is free to oscillate about a horizontal axis (Δ), perpendicular to 0 its plane through a point O of its periphery We denote by I the moment of inertia of (D) about (Δ). We shift (D), from its equilibrium position, by a small angle θ_0 and then we release it without **'**G initial velocity , at the instant $t_0 = 0$. The position of (D) is defined, at any instant t, by the angle θ that the vertical axis OZ makes with OG. $\theta' = \frac{d\theta}{dt}$ represents the angular velocity of (D) at the instant t (fig. 2). ¦Ζ The horizontal plane passing through the point O is taken as a gravitational Figure 2 potential energy reference. 1) Determine, at the instant t, the mechanical energy of the system [(D),Earth], in terms of I m, g, R, θ , and θ' . 2) Derive the second order differential equation that describes the oscillatory motion of (D).

3) Deduce the expression of the period T of the oscillations of (D) in terms of I, m, g, and R .

1

- *4*) The time taken by the compound pendulum thus formed to perform 10 oscillations is 7.7s. Determine the value of I .
- 5) Knowing that I_o and I are related by the relation $I = I_o + mR^2$, find again the value of I_o .



Second exercise (7 pts) Identification of an electric component

We intend to exploit a waveform and identify an electric component (D) of physical characteristic X. (D) may be: - a resistor of resistance $X = R_1$ - or a capacitor of capacitance X = C- or a coil of inductance X = L and of negligible resistance. In order to do that, we connect (D) in series with a resistor of resistance $R = 40 \Omega$ across a generator delivering across its terminals an alternating sinusoidal voltage:

 $u_g = u_{AC} = 4 \sqrt{2} \cos (100 \pi t)$, (u in V and t in s) (fig.1). The circuit thus carries an alternating sinusoidal current *i*.

An oscilloscope, conveniently connected, displays the waveforms that represent the variation, as a function of time, of the voltage $u_{AC} = u_g$ on channel 1 and that of the voltage $u_{BC} = u_R$ across the resistor on channel 2 (fig.2). The vertical sensitivity on channel 2 is 2V/div.

- 1) Redraw the figure 1 showing the connections of the oscilloscope.
- *a* Calculate the value of the period T of the voltage ug.
 b Determine the horizontal sensitivity of the oscilloscope.
- 3) *a* The waveform of u_{BC} represents the "image" of the current *i*. Why?

b- Specify the nature of the component (D). Justify your answer.

- 4) *a* Determine the phase difference between u_{AC} and u_{BC} .
 - *b*-Determine the maximum value I_m of the current *i*.

c-Write the expression of i as a function of time .

5) *a*-Show that u_{AB} may be written in the form:

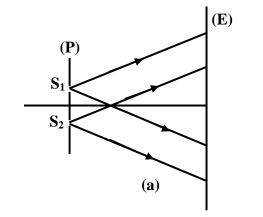
$$u_{AB} = \frac{0.1}{100\pi X} \sin(100\pi t + \frac{\pi}{4})$$

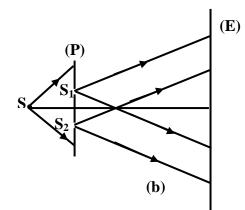
6) Applying the law of addition of voltages, determine X by giving t a particular value.

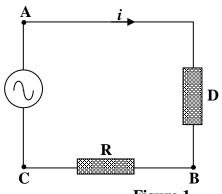
Third exercise(6 ½ pts)Interference of light

A- Conditions to obtain a phenomenon of interference

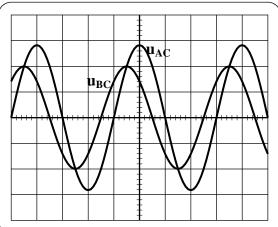
We are going to use Young's double slit and two identical lamps. Consider each of the two set-ups (a) and (b) drawn below.











In the set-up (a), each of the slits S_1 and S_2 is illuminated by a lamp; the two lamps emit the same radiation. In the set-up (b), S_1 and S_2 are illuminated by a lamp placed at S next to a very narrow slit parallel to S_1 and S_2 ; the lamp emits the same preceding radiation.

- *1* The radiations emitted by the sources S_1 and S_2 in the two set-ups (a) and (b) have a common property. What is it?
- 2- One property differentiates the radiations issued from S_1 and S_2 in the set-up (a) from those issued from S_1 and S_2 in the set-up (b). Specify this property.
- 3- The set-up (b) allows us to observe the phenomenon of interference. Why ?

B- Interference and measurement

We intend to perform a series of experiments about interference using Young's slits apparatus. The slits are in a plane (P), separated by a distance a ,and the pattern of interference is observed on a screen (E) found at a distance D from (P).

I- Interference in air

Consider many light filters, each allowing the transmission of a specific monochromatic radiation. For each radiation of wavelength λ in air, we measure the distance x = 5i along which five interfringe distances extend. The results obtained are tabulated as in the table below.

λ (in nm)	470	496	520	580	610
x = 5i (in mm)	11.75	12.40	13.00	14.50	15.25
i (in mm)					

1) *a*) Complete the table.

- **b**) *i* Show that the expression of i as a function of λ is of the form $i = \alpha \lambda$ where α is a positive constant. *ii*- Calculate α .
 - *iii* Deduce the value of the ratio $\frac{D}{a}$.
- 2) We move (E) by 50 cm away from (P). We find that, for the radiation of wavelength $\lambda = 496$ nm in air, five interfringe distances extend over a distance of 18.6 mm. Determine the value of D.
- *3*) Deduce the value of a.

II- Interference in water

The radiation used now has a wavelength $\lambda = 520$ nm in air. The preceding apparatus is immersed completely in water whose index of refraction is n. The distance between the planes (E) and (P) is D and the distance between the slits is a.

- *I* The value of the wavelength λ of a luminous radiation changes when it passes from a transparent medium into another. Why?
- 2-The interference fringes in water seem closer than in air. Why?
- 3- In water, five interfringe distances extend over a distance of 9.75 mm. Determine the value of n.

Fourth exercise (7pts) The Technetium 99

A – A bit of history...

In 1937, Pierrier and Sègre obtained, for the first time, an isotope of technetium ${}^{99}_{43}$ Tc by bombarding the nuclei of molybdenum ${}^{98}_{42}$ Mo with an isotope of hydrogen ${}^{A}_{Z}$ H according to the following reaction: ${}^{98}_{42}$ Mo + ${}^{A}_{Z}$ H \longrightarrow ${}^{99}_{43}$ Tc + ${}^{1}_{0}$ n

Determine \boldsymbol{Z} and \boldsymbol{A} specifying the laws used .

B- Production of technetium 99 at the present time and its characteristic

The isotope ${}^{99}_{43}$ Tc is actually obtained in a generator molybdenum/technetium, starting from the isotope ${}^{99}_{42}$ Mo of molybdenum. This molybdenum is a β^- emitter.

- 1) Write the equation corresponding to the decay of $^{99}_{42}$ Mo.
- 2) Determine, in MeV, the energy liberated by this decay.
- 3) Most of the technetium nuclei obtained are in an exited state $\begin{bmatrix} 99\\43 \end{bmatrix}$ Tc^{*}]
 - *a i*) Complete the equation of the following downward transition ${}^{99}_{43}\text{Tc}^* \longrightarrow {}^{99}_{43}\text{Tc} + \dots$ *ii*) Specify the nature of the emitted radiation.
 - *b* The energy liberated by this transition, of value 0.14 MeV, is totally carried by the emitted radiation; the nuclei $\begin{bmatrix} 99\\43 \end{bmatrix}$ and $\begin{bmatrix} 99\\43 \end{bmatrix}$ c are supposed to be at rest.
 - *i*) Determine, in u, the mass of the $^{99}_{43}$ Tc^{*} nucleus.
 - *ii*) Calculate the wavelength of the emitted radiation.

C- Using technetium 99 in medicine

The isotope ${}^{99}_{43}$ Tc is actually often used in medical imaging. The generator molybdenum/technetium is known, in medicine, by the name "technetium cow ". Also, the daily preparation of the medically needed technetium 99, of half-life $T_1 = 6$ hours, starting from its " parent " the molybdenum of half-life $T_2 = 67$ hours, allows a weekly supply.

- 1) Why is it preferable, in medical service that requires the use of technetium 99, to keep a reserve of molybdenum 99 and not a reserve of technetium 99 ?
- 2) Determine the number of technetium 99 nuclei obtained from a mass of 1g of molybdenum 99 at the end of 24 hours. Deduce the mass of these technetium nuclei.

Given: Masses of nuclei and particles: ${}^{99}_{42}$ Mo = 98.88437 u; ${}^{99}_{43}$ Tc = 98.88235 u; ${}^{0}_{-1}e = 55 \times 10^{-5}u$.

$$\begin{split} 1u &= 931.5 \ MeV/c^2 \ = 1.66 \times 10^{-27} \ kg \ ; \\ Planck's \ constant: \ h &= 6.63 \times 10^{-34} \ J.s \ ; \\ 1eV &= 1.6 \times 10^{-19} \ J \\ c &= 3 \times 10^8 \ m/s \ . \end{split}$$

