مسابقة في مادة علوم الحياة والأرض الاسم: المدة: ساعة واحدة الرقم:

Answer the following questions.

Question I (3 points)

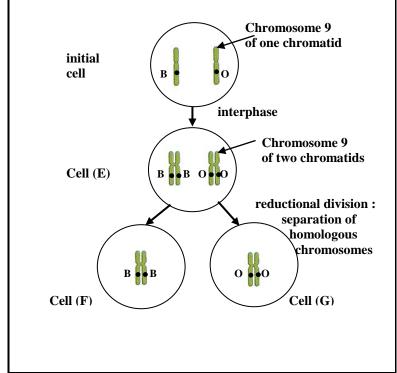
Indicate the correct expressions and correct the false one(s).

- **1-** The contraction of the esophagus permits the progression of food towards the stomach.
- 2- Bile facilitates the digestion of proteins by emulsifying it.
- **3-** The sigmoid valves prevent the back flow of blood into the ventricles.
- **4-** During diastole, the myocardium contracts.

Question II (5 points)

The adjacent document represents some phases of a cellular division. For simplicity, we represent only the chromosome pair 9 where alleles (**B** and **O**) of the gene determining blood group in humans are localized.

- **1-**By referring to the given document :
 - **a-** Describe the modification that occurs on chromosome number **9** as the **initial cell** transforms to **cell** (**E**).
 - **b-** Compare the number of chromosomes in cells (**E**), (**F**) and (**G**).
 - c- Pick out the cause of the difference in the number of chromosomes in these cells (E, F and G).
- **2- a-** Precise the number of cells produced by cells **(F)** and **(G)** after the second meiotic division.
 - **b-** Do the cells obtained at the end of meiosis carry the same genetic information? Justify the answer by reffering to the document and to the acquired knowledge.



Question III (6 points)

Cystic fibrosis is a severe genetic disease characterized by digestive and respiratory troubles. It is due to a gene localized on chromosome 7. This gene exists in multiple alleles. If each chromosome of the pair 7 carries the allele m responsible for the disease, the individual will be affected. If one of the two chromosomes 7 carries the normal allele N and the other chromosome carries allele m, the individual won't be affected.

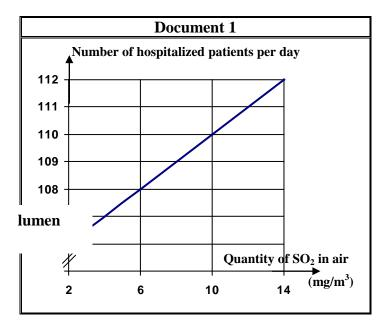
- **1-** Pick out from the text:
 - **a-** the characteristics of cystic fibrosis.
 - **b-** the cause of such a disease.
- **2-** Is the allele responsible for cystic fibrosis dominant or recessive? Justify the answer.
- 3- A normal homozygous woman married a normal heterozygous man.
 - **a-** Write the genotype of this woman and that of her husband.
 - **b-** Do the necessary factorial analysis to determine whether this couple is in risk of having a sick child.

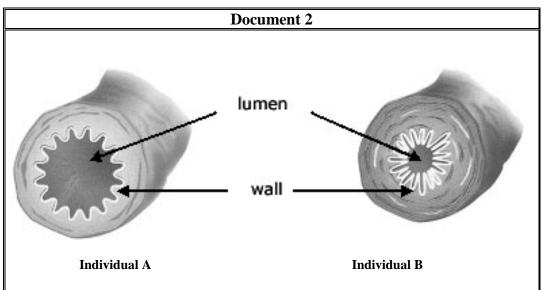
Question IV (6 points)

In a region polluted by sulfur dioxide gas (SO_2) , we noticed that the number of hospitalized patients for respiratory difficulties varies with the content of SO_2 in air (**document 1**).

- **1-** Represent, in the form of a table, the variation of the number of hospitalized patients in function of the quantity of sulfur dioxide gas in air.
- **2-** Analyze the graph of **document 1**. What do you conclude?

Document 2 shows the aspect of the bronchi of a healthy individual A and of another individual B who lives in this region polluted by SO_2 .





3- Compare the aspect of the bronchi of these two individuals (**document 2**). Derive the effect of sulfur dioxide on the bronchi and its consequence on respiration.

اسس التصحيح مسابقة في علوم الحياة والارض

Question I (3 points)

1- True. (0.5 pt)

2- False.

Bile facilitates the digestion of lipids by emulsifying it. (1 pt)

3- True. (0.5 pt)

4- False.

During diastole, the myocardium relaxes.

OI

During systole the myocardium contracts. (1 pt)

Question II (5 points)

1- a- The initial cell contains a pair of chromosome 9, each is single chromatid. One chromosome carries allele B and the other chromosome carries allele O. After interphase, this cell becomes cell (E) containing 2 chromosomes No. 9, each of two chromatids carrying the same type of allele.

(1.5 pt)

- **b-** Cell (**E**) contains 2 chromosomes **9**, where as each of the two cells (**F**) and (**G**) contains one chromosome **9** which is half the number of chromosomes in cell **E**. (**1** pt)
- **c-** The cause of such a difference is reductional division or separation of homologous chromosomes.

(0.5 pt)

2- a- Four cells. (0.5 pt)

b-No, (0.5 pt)

because the 2 cells produced by cell (**F**) carry allele **B**, where as the 2 cells produced by cell (**G**) carry allele **O**. Allele **B** carries genetic information which is different from the genetic information carried by allele **O**. (1 pt)

Question III (6 points)

- 1- a- The characteristics of cystic fibrosis are digestive and respiratory troubles. (1 pt)
 - **b-** The cause of this disease is a gene localized on chromosome **7** Or

is due to the presence of allele m on each of the chromosome pair 7. (1 pt)

2- It is recessive, (0.5 pt)

because for an individual to be affected it is necessary that each of the chromosomes pair 7 carries the allele **m**.

Or

Non affected individuals can have one chromosome 7 carrying the normal allele N and the other chromosome carrying allele **m** responsible for the disease, in this case, the dominant normal allele **N** masks the recessive allele **m**. (1 pt)

3- a- Genotype of the woman: NN (0.25 pt)

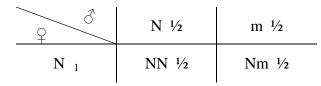
Genotype of the husband : Nm. (0.25 pt)

b-

 $\gamma: \underbrace{N}_{1/2} \underbrace{m}_{1/2} \underbrace{N}_{+1}$

(0.75 pt)

Table of cross:



(0.5 pt)

According to the table, all children would be healthy. Thus, this couple is not in risk of having an affected child. (0.5 pt)

Question IV (6 points)

1-

Quantity of SO ₂ in air (mg/m ³)	2	6	10	14
Number of hospitalized patients per day	106	108	110	112

Title: Table showing the variation of the number of hospitalized patients in function of the quantity of SO_2 in air. (1.5 pt)

2- The number of hospitalized patients is 106 patients/day when the quantity of SO₂ in air is 2mg/m³. This number increases progressively with the increase in the quantity of SO₂ and reaches 112 patients/day when the quantity of SO₂ reaches 14mg/m³. (1.5 pt)

This indicates that the number of hospitalized patients is proportional to the quantity of SO_2 in air. Therefore, sulfur dioxide is a polluting substance in air that favors respiratory difficulties.

(1 pt)

3- The lumen of the bronchus of individual **B** is smaller than the lumen of the bronchus of the healthy individual **A**. While, the wall of the bronchus of individual **B** is thicker than the wall of the bronchus of individual **A**. (1 pt)

This shows that sulfur dioxide narrows the bronchi which in turn, renders the circulation of air in the bronchi difficult leading to respiratory problems. (1 pt)