دورة 2013 العادية	امتحانات الشبهادة المتوسطة	وزارة التربية والتعليم العالي المديرية العامة للتربية دائرة الامتحانات
الأسم : الرقم :	مسابقة في علوم الحياة والارض المدة : ساعة واحدة	

Answer the following four exercises.

Exercise 1 (5 points)

Parents and a deaf child

In humans, deafness can be caused by the abnormal development of the auditory system which is controlled by an autosomal gene.

Designate by N the dominant allele of the gene that determines the normal development of the auditory system (not deaf) and by **d** the recessive allele of the gene that favors abnormal development of this system (deaf).

1- Pick out from the text the cause of deafness.

2- Indicate the genotype of the deaf child. Justify the answer.

Parents who have normal auditory system and are heterozygous have a deaf child. **3** - Make a factorial analysis to verify the birth of the deaf child.

Exercise 2 (5 points)

Chromosomal abnormality and meiosis

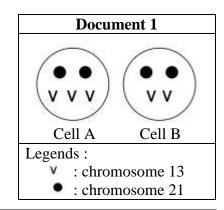
The diagrams in **document 1** represent only chromosomes 21 and 13 in the somatic (body) cells of two children A and B. 1 -Compare:

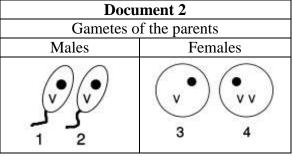
- **a** The number of chromosomes 13 in cells **A** and **B**.
- **b-** The number of chromosomes 21 in cells **A** and **B**.

2 - Indicate the child that presents the chromosomal abnormality. Justify the answer.

The diagrams in **document 2** represent the same chromosomes 21 and 13 in some gametes of the parents of the child with this chromosomal abnormality.

3 - Indicate the abnormal parental gamete at the origin of this abnormality. Justify the answer.
4 - Name the phase of meiosis at the origin of this abnormal gamete.





Exercise 3 (5 points)

Blood vessels and organs irrigation

The blood circulates in the body through blood vessels.

The **table** below represents the surface areas of the different types of blood vessels in the body and the average speed of blood circulation in each type of these vessels.

1 – Compare:	Type of blood vessels	Arteries and	Capillaries	Venules
a- The total surface area		Arterioles	_	and Veins
of the arteries and	Total surface area (in cm ²)	1300	2400	1300
arterioles to that of the	Average speed of blood	40 to 10	0.1	5 to 23
capillaries.	circulation (in cm/s)			
h The total sumface area of	the residence and researches to thet	of the contillant		

b- The total surface area of the veins and venules to that of the capillaries.

2- Pick out from the table the type of blood vessels where the average speed of blood circulation:a- is the highest

b- is the lowest.

3- Draw out from what precedes the characteristics that make the capillaries a place for exchange between the blood and organs.

Exercise 4 (5 points)

Digestion of lipids

In the framework of studying the importance of mechanical digestion, we realize an experiment on in vitro digestion of lipids: sheep fat.

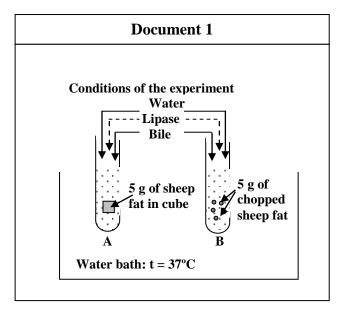
The conditions of this experiment are shown in **document 1**.

The mass of sheep fat is measured at the beginning of the experiment and at the end of the experiment. The results are shown in **document 2**.

1 - Draw a histogram (bar graph) showing the variation of the mass of sheep fat in each of the tubes **A** and **B** at the beginning and at the end of the experiment.

2 - a- Analyze the obtained results (doc.2).b- Based on the analysis, derive a conclusion.

3 – Name the products obtained at the end of the complete digestion of lipids.



Document 2			
	Mass of sheep fat (in g)		
Tube	Begining of the	End of the experiment	
	experiment (at 0 hr)	(after 3 hrs)	
А	5	2	
В	5	0	

دورة 2013 العادية	امتحاثات الشهادة المتوسطة	وزارة التربية والتعليم العالي المديرية العامة للتربية دائرة الامتحانات
	اسس التصحيح مسابقة في علوم الحياة والارض	

Exercise 1 (5 points)

Part of	Answ	a r	Mark
the Q	Allswei		IVIAI K
1	Deafness can be caused by an abnormal development of the auditory system.		
	Or		
	Deafness is due to a recessive allele d that t	favors abnormal development of the	
	auditory system.		1
2	Genotype of the deaf child is: dd		0.5
	The recessive allele d is expressed in case of	of homozygosity	0.75
3	Genotypes of the parents : $\partial_{A} Nd_{A} \times Q Nd_{A}$		0.5
	$\gamma \mathbf{P}$: \mathbf{N} \mathbf{A} \mathbf{N} \mathbf{A}		
	1/2 $1/2$ $1/2$ $1/2$ $1/2$		
	Table of cross :		1.25
		d 1/2	
	N 1/2 NN 1/4 N	Vd 1/4	
	d 1/2 Nd 1/4 (ld 1/4	
	Based on the table, $\frac{1}{4}$ of the children have	e the phenotype [d], this confirms the	0.5
	birth of the deaf child.		
	Or		
	Phenotypic proportions:		
	[N] ³ / ₄		
	[d] ¹ /4		
			0.5

Exercise 2 (5 points)

Part of	Answer	Mark
the Q	711150001	Mark
1-a	The number of chromosomes 13, is three in cell A which is higher than that in	
	cell B which is two.	0.75
1-b	The number of chromosomes 21 is the same in both cells A and B: two	
	chromosomes 21 in each of them.	0.75
2	Child A is the one that has a chromosomal abnormality;	
	It has 3 chromosomes 13 instead of two.	1.5
3	The parental gamete 4 is at the origin of this abnormality.	
	It has two chromosomes 13 instead of one.	
	Or	
	It has three chromosomes instead of two.	1.5
4	Anaphase I or anaphase II	0.5

Exercise 3 (5 points)

Part of the Q	Answer	Mark
1-a	The total surface area of arteries and arterioles (1300 cm^2) is less than that of the	
	capillaries (2400 cm^2).	1
1-b	The total surface area of veins and venules (1300 cm^2) is less than that of the	
	capillaries (2400 cm^2).	1
2-a	The average speed of blood circulation is the highest in the arteries and arterioles	
	(40 to 10 cm/s)	1
2-ь	The average speed of blood circulation is lowest in the capillaries (0.1 cm/s).	1
3	The capillaries have the largest surface area and the least speed of blood	
	circulation.	1

Exercise 4 (5 points)

